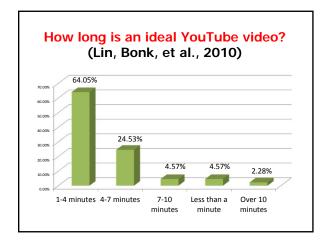




# 



### Why Use Video?

- 1. David Ausubel (1978) argued that knowledge was hierarchically organized.
- New learning concepts and ideas to be subsumed under or anchored within prior learning experiences (i.e., meaningful info must be related to what already know).
- 3. Advance Organizers: Per Ausubel, we must provide a context, richer, deeper learning.





### Why Use Video?

- 4. Dual coding theory (learning information verbally and visually is more richly stored): Alan Paivio.
- 5. Anchored instruction and macrocontexts: John Bransford and colleagues.
- 6. Multimedia theory: Richard Mayer.









# Poll #3. Which concept intrigues you the most?

- A. Anchored instruction
- B. Advance organizers
- C. Dual coding theory
- D. Macrocontexts
- E. Multimedia theory



# Which of these video sharing sites do you use?

- 1. BBC News Video and Audio
- 2 CNN com Video
- 3. MSNBC.com
- 4. Google Video, Yahoo Video
- 5. Current TV
- 6. Fora TV
- 7. MIT World
- 8. YouTube, YouTube Edu
- 9. TeacherTube
- 10. Link TV, Explore, Global Pulse, Latin Pulse
- 11. Howcast, Big Think, WonderHowTo, Explo.TV, NASA TV, ClipChef, TV Lesson, BookTV, Edutopia videos, MonkeySee, doFlick, the Research Channel, iVideosong







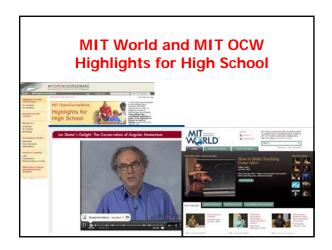






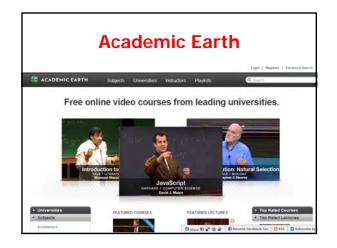






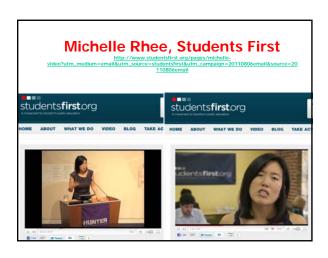

























# Poll #4. Which shared online video resource sounds interesting?

- A. Big Think
- B. CurrentTV
- C. LearnZillion
- D. TED Ed
- E. TV Lesson

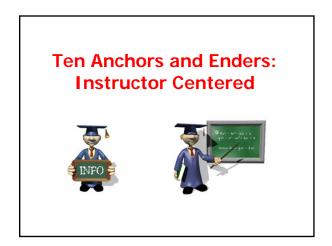




# Poll #5: But is this a revolution?

- A. Yes
- B. Maybe
- C. No

















### 3. Anchoring and Ending

One or more online videos are used to start discussion as well as others at the end of the class to draw a sense of closure to that discussion.





# 4. Online Class Previews and Discussions

The instructor(s) finds videos and then posts them to the course management system for students to watch prior to or after class. If students participate in an online discussion based on such videos, the instructor should be clear about the length of post (e.g., two paragraphs) and how many comments of peers to respond to.



# Discuss Videos (e.g., Grockit Answers and Vialogues; https://vialogues.com/) Vialogues Edutopia Chairman and George Lucas Discus Teaching Visual Literacy All our frequit lates and states and factors in the factor frequity lates and factors in the fa



### 5. Anchor with Discussion

The instructor(s) finds videos and shows them in class and students discuss them in small groups with certain assigned tasks.



### 6. Pause and Reflect

The instructor(s) plays a portion of a YouTube video and pauses for reflections and then continues playing the video which is followed by still more class reflection.

## 7. Key Concept Reflections

Instructor shows the YouTube video and asks students to reflect on concepts embedded in it. He may replay the video 1-2 more times while prompting the class for certain key concepts. He might ask students to say "pause" when they see a concept from a particular chapter or unit displayed.

00

# 8. Video Anchor, Lecture, and Test (VALT)

Instructor(s) might show 1-2 YouTube videos at the start of a class and then lectures on topics related to concepts in those videos. When done lecturing, the instructor might show the same YouTube videos and assign a quiz, reflection paper, or discussion of what concepts are displayed in them.



## 9. On-Demand Conceptual Anchoring and Review

Instructor pauses a class activity or discussion at any moment and shows a YouTube videos related to a concept, theory, or idea being presented or discussed.



### 10. Videoconferencing Anchors and Enders

YouTube videos might be shown in a videoconference or Web conference with other classes and then used to spur discussion and interaction across sites. Controversial videos might be purposefully chosen to foster such interaction.



# Poll #6: Pick one of these shared online video activities you might use?

- A. Pause and Reflect
- **B.** Key Concept Reflections
- C. Video Anchor, Lecture, and Test (VALT)
- D. On-Demand Conceptual Anchoring and Review
- E. Videoconferencing Anchors and Enders



# Ten Anchors and Enders: Student Centered





# 1. Course Resource Provider Handouts

Students find videos and show them in class and discussion unfolds. Students assigned as the cool resource providers for the week are asked to create a handout for the videos and other course resources selected.



# 2. Class Previews of Student Anchors

Have students (as cool resource providers) find videos and share with the class which previews them prior to the class meeting and discussion of them.





### 3. Collaborative Anchoring

A pair of students as well as the course instructor each find a few relevant videos for the week and then share what they have found with each other and decide which ones to use in class.



# 4. Student Anchor Demonstrations

Each student brings a video to class and presents and explains how each one is related to course concepts. A coinciding handout of videos and concepts is recommended.

### 5. Anchor Creators

Students create their own YouTube videos to illustrate course concepts.







### 6. Anchor Archives

An archive is created of videos from previous years and students are asked to update them.





# 7. Video Anchor Competitions

Students find relevant videos and send the list to the instructor(s) for viewing and selecting. The students whose videos are selected might receive special class recognition or bonus points.

# 8. Video Sharing and Ranking

Students might share YouTube videos across class sections or institutions and perhaps rate those posted by their peers.





### 9. Video Anchor Debates

Students are asked to find YouTube or other online video content on the pro and con sides of a key class issue and then use them in face-to-face or online discussions and debates.





### 10. Anchor Creator Interviews

Students find YouTube videos relevant to course concepts and email interview the creator about the purpose and potential uses of the video or perhaps request that the creator join the class in a synchronous chat.



Karl Fisch, Did You Know? Shift Happens—Globalization, Information Age



# Poll #7: Pick one of these shared online video activities you might use?

- A. Anchor Archives
- **B. Video Anchor Competitions**
- C. Video Sharing and Ranking
- D. Video Anchor Debates
- E. Anchor Creator Interviews



# But who can use shared online video?







### Audiences and Uses of Shared Online Video

1. Instructors: start or end a class with online video as an anchor for student discussion and debate, while asking students to reflect on concepts embedded in the videos that relate to course content.





### Audiences and Uses of Shared Online Video

2. Formal Learners: find and present online videos to show to the class that demonstrate concepts, provide an historical context for learning material, or integrate multiple topics as well as those that they simply find inspiring within a field of study.



### Audiences and Uses of Shared Online Video

3. Informal Learners: browse and watch instructional video sites for situation specific needs and personal interests, including business and finance, healthcare, cooking, crafts and hobbies, sports and fitness, relationships, parenting, travel, technology, and so on.







### Audiences and Uses of Shared Online Video

4. Curriculum Developers: embed critical video snippets or complete lectures at key points in a course for learner reflection.



### Audiences and Uses of Shared Online Video

5. Librarians: create videos to demonstrate how to use technology resources and tools to access information as well as call attention to any changes in materials, networks, procedures, and operations.

### Audiences and Uses of Shared Online Video

6. Executives, Administrators, and Consultants: open or close meetings using short online videos to foster debate or reflection on recent problems, strategic plans, or upcoming events.

### Audiences and Uses of Shared Online Video

7. Training Managers: make available a series of videos that employees can watch on-demand when the need arises; especially short, instructional ones that are adapted to hectic schedules and pressing demands.



### Audiences and Uses of Shared Online Video

8. Conference Directors and Keynote Speakers: post complete or short summary videos of invited talks and keynote speeches prior to or after a workshop, conference, institute, or summit as a means of sharing and reflecting upon that event.



### Audiences and Uses of Shared Online Video

Bloggers: point to online videos that exemplify a recent issue or emerging trend linking to their blog reflections or extending well beyond them.



### Audiences and Uses of Shared Online Video

10. Podcasters: embed links to shared online videos that relate to a particular podcast session or set of online audio files.





### Audiences and Uses of Shared Online Video

11. Global Educators, Consultants, and Heads of Non-Profit Agencies: post videos that exemplify a mission statement or stated goals as well as recent societal issues and problems as a means of attracting attention and dialogue.



### Audiences and Uses of Shared Online Video

12. Government Agencies and Politicians: post online videos that relate to proposed or newly adopted policies, activities, and events.



### Audiences and Uses of Shared Online Video

13. Retirees: watch online videos to learn new skills and competencies or explore personal hobbies and interests.





### Audiences and Uses of Shared Online Video

14. Unemployed: search for and access videos that can add new skills, fine-tune existing ones, or arouse new career interests altogether as well as share what has been found with others in the same situation.



- 1. When using shared online videos, consider the learning theory or approach makes them more powerful than other media.
- 2. Assign students to reflect on why or how you used them.



### **Advice and Guidelines**

- 3. Length of video for activities should be less than 10 minutes and preferably under 4 minutes.
- 4. Watch and approve all videos before selecting. And test for link rot.





### **Advice and Guidelines**

- 5. Have back-up videos in case do not work or are taken down.
- Considering offering online video creation as an option—can foster student creativity.





### **Final Thoughts**

It is important for instructors to begin to reflect on the power of such online video technology, to experiment on their use, and to share their results.





### Poll #8:

Will you use shared online video in the next class you teach?

A. Yes B. No



### Poll #9:

How many ideas did you today?

- 1. 0 if I am lucky.
- 2. 1 or 2.
- 3. 3-5.
- 4. 6-10.
- 5. More than 10.





### Slides at: TrainingShare.com

Papers: PublicationShare.com Book: http://worldisopen.com/

Questions, Comments, Share Ideas (Will Work, might work, won't work)



