#### Accessing Open Access Educational Resources: Augmenting and Accelerating the Apprenticeship Process

Dr. Curtis J. Bonk, cjbonk@indiana.edu Professor, Indiana University



#### 1. Instructor as Credit Manager



#### 2. Instructor as Camp Commandant





#### 3. Instructor as Court Room Judge



#### 4. Instructor as Casino Operator






#### 5. Instructor as Counselor
















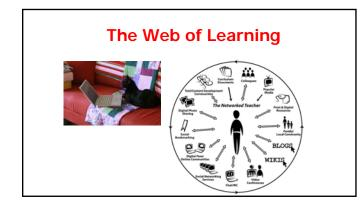






























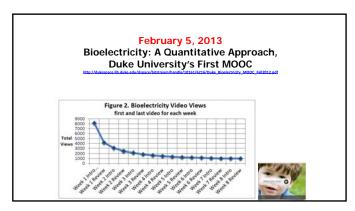




















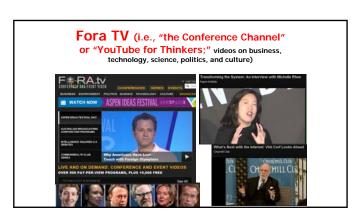






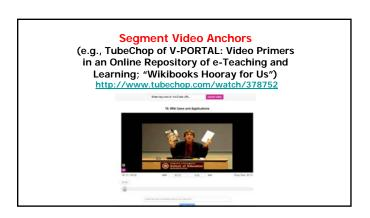




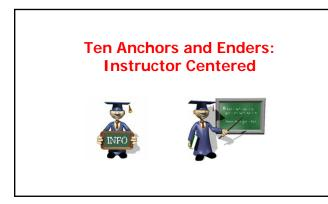
















#### 6. Pause and Reflect

The instructor(s) plays a portion of a YouTube video and pauses for reflections and then continues playing the video which is followed by still more class reflection.

#### 7. Key Concept Reflections

Instructor shows the YouTube video and asks students to reflect on concepts embedded in it. He may replay the video 1-2 more times while prompting the class for certain key concepts. He might ask students to say "pause" when they see a concept from a particular chapter or unit displayed.

00

# Ten Anchors and Enders: Student Centered





# 1. Course Resource Provider Handouts

Students find videos and show them in class and discussion unfolds. Students assigned as the cool resource providers for the week are asked to create a handout for the videos and other course resources selected.



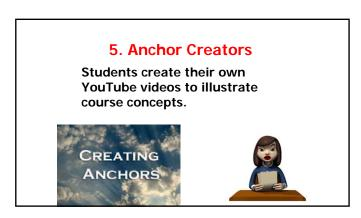


#### 4. Student Anchor **Demonstrations**

Each student brings a video to class and presents and explains how each one is related to course concepts. A coinciding handout of videos and concepts is recommended.

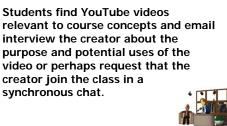






# **Interviews**


10. Anchor Creator






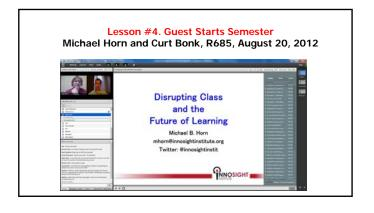
























#### Ten Pedagogical Activities for Class-Related Videoconferencing or Web Conferencing with Experts



#### 1. Expert Presentations with Audience Questioning and Commenting

The guest expert makes a formal or semi-formal presentation of ideas, activities, cultural norms and practices, or research to the class.





#### Jay Cross, April 15, 2013 (Adobe Connect + Google Hangouts)



### 2. Expert Demonstrations and Audience Questioning

The guest expert demonstrates a certain technique, idea, principle, etc., while the learners observe and ask follow-up questions.





## University of Wisconsin and students in Mexico (agriculture classes)




#### 3. Question and Answer Sessions

The guest expert responds to questions posed by the audience based on a particular topic (the audience might read or watch ahead of time).









The learners come to the synchronous session with quotes from those articles or resources for the quest expert to respond to.



#### **5. Responding to Publication Visuals**

Students find visuals from the culture or country of the guest to respond to; alternatively, they might find charts, tables, figures, and graphs from articles, books, or presentations of the guest expert.



#### 6. Expert Panel

A panel might set up to discuss a particular issue, trend, controversial topic, cultural practice, research finding, announcement, etc.



#### 7. Expert Cultural Sessions

The guest might conduct a short presentation of some aspect of their culture followed by questions from the class.





#### 8. Expert Interviews and Discussions

Students might read the biography or resume of the guest as well as available articles, books, and other resources about this person. Next, the guest might respond to questions from the class based on these resources.

















# 2. Mobile Video Connections to Experts and Friends The state of the s



